I have completed this level on a2bsafely.com. Now I need your help. Please read my Tracker page with me and talk to me about it. It will help me to remember what I have learned. Encourage me to learn about road safety.

Stop, think, look, listen



When crossing at a driveway, always stop, think, look and listen to make sure there is no traffic.

Listening to music



When you are on the pavement you need to hear the traffic. Remove your headphones.

Walking in a car park



Treat a car park as if it was a road. Stay on the pavement or follow the pedestrian walk way.

Traffic light crossing



Press the button and wait for the green man to show. Do not cross until the traffic has stopped. Look both ways as you cross.

Be seen




Wear something bright so that traffic can see you.

Skateboards



Skateboards and roller blades should not be used where people are walking.

Next steps



I have completed this level on a2bsafely.com. Now I need your help. Please read my Tracker page with me and talk to me about it. It will help me to remember what I have learned. Encourage me to learn about road safety.

Stop, think, look, listen



Stop, think, look and listen. Cars can come in and out of driveways. Treat a driveway as if it was a road.

Being prepared



When you leave the house, check that you have told someone where you are going. Make sure you have everything that you need.

Keep your head up



Look where you are going as you are walking along the pavement.

Cycle lanes




Bicycles make less noise than cars. Remember to look out for bikes.

Large vehicles



Trucks, lorries and fire engines must be treated with extreme caution when you are crossing at a driveway.

Next steps



I have completed this level on a2bsafely.com. Now I need your help. Please read my Tracker page with me and talk to me about it. It will help me to remember what I have learned. Encourage me to learn about road safety.

Stop, think, look, listen



Car parks and driveways should be treated like the road. Always stop, think, look and listen.

Loud noise



Do not let the noise of an ambulance or fire engine distract you.

Walking near traffic



You need your attention at all times. Never be tempted to read a magazine

Reversing car




You can tell when a car is reversing. It is important to know that the back of a car may be coming towards you.

Seeing your friend



You see your friend but stop, think, look and listen before you go to join him.

Next steps



I have completed this level on a2bsafely.com. Now I need your help. Please read my Tracker page with me and talk to me about it. It will help me to remember what I have learned. Encourage me to learn about road safety.

Stop, think, look, listen



Think about bicycles as well as cars. Bikes make almost no noise.

Texting near traffic



If you want to send a text message move to a safe place away from the traffic and other pedestrians. It is dangerous to text near traffic.

Think for yourself



If another person crosses the road when the red man is showing, do not be tempted to follow. Wait for the green man.

Parked cars



Sometimes a car will reverse out in front of you in the car park. The driver may not have seen you. Be careful.

Next steps

